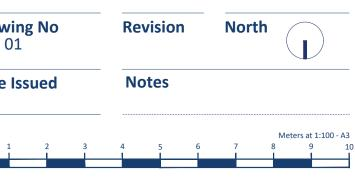




Proposed Second Floor Plan

structural engineer. All drawings are subject to onsite inspection.



# designteam

Email hello@desi

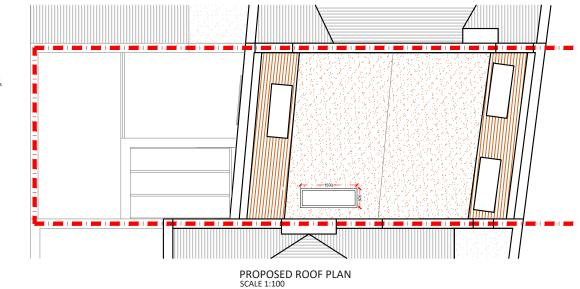
#### NOTES: All detailed measurements are approximate.

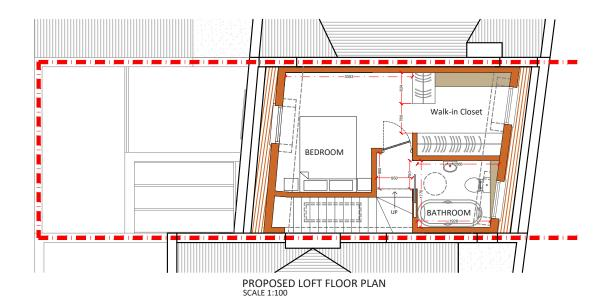
NOTES: All measurements of neighbouring properties are approximate including garden levels and will be subject to Party Wall Matters.

NOTES: All dimensions for kitchen and interior layouts of furniture/bespoke carpentry work are subject to changes by the clients appointed specialist (kitchen designers

NOTES: All recessed beams assume that the floor thickness is 6 inches. This cannot be confirmed until the opening up work during the build phase.

NOTES: All proposed skylight sizes subject to final onsite measurements by chosen contractor.





### **Project Address**

Old South Lambeth Road, SW8

### Client S R

**Drawing Title** Proposed Loft Floor and Roof Plans


#### Drawn DA

### Checked

Approved

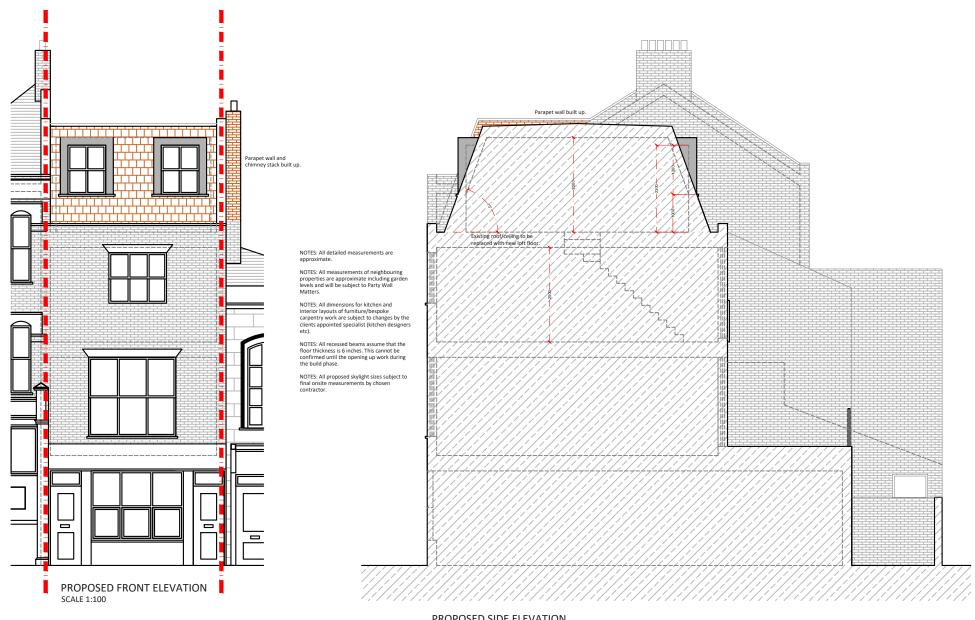
#### Disclaimer

Drawings to be read in conjunction with the relevant drawing and specification. Figured dimensions only. Dimensions should not be relied upon for the purposes of ordering material or placing sub-contractor orders. Third parties to take their own site measurements. Site boundaries are indicative only and are subject to confirmation with land registry. A party wall surveyor should be consulted to ascertain whether adjoining owners are notifiable. On planning drawings, all structural beams, openings, lintels and any other bearings are indicative and are subject to review from a structural engineer. All drawings are subject to onsite inspection.



# designteam

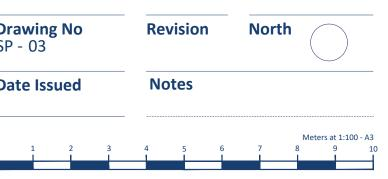
Email hello@designtea



PROPOSED SIDE ELEVATION SCALE 1:100

structural engineer. All drawings are subject to onsite inspection.

<b>Project Address</b> Old South Lambeth Road, SW8	<b>Drawn</b> DA	<b>Disclaimer</b> Drawings to be read in conjunction with the relevant drawing and specification. Figured dimensions only. Dimensions should not be relied upon for the purposes of ordering material or placing sub-contractor orders. Third parties to take their own site measurements. Site boundaries are indicative only and are subject to confirmation with land registry. A party wall surveyor should be consulted to ascertain whether adjoining owners are notifiable.	Drawing I SP - 03
<b>Client</b> S R	Checked		Date Issue
Drawing Title	Approved	On planning drawings, all structural beams, openings, lintels and any other bearings are indicative and are subject to review from a	0 1



**Drawing Title** Proposed Elevations

Approved



PROPOSED REAR ELEVATION SCALE 1:100

# designteam