buildteam

Antill Road Case Study

The 2022 Lookbook Collection



buildteam

Antill Road
Case Study

The 2022 Lookbook Collection

CONTENTS PAGE

01 INTRODUCTION


A few words from Build Team

02 PROJECT PROFILE

Overview, outcomes, type of extension, floorplans, before and after shots

03 GALLERY

Curated shots from the final extension and breakdown of key features



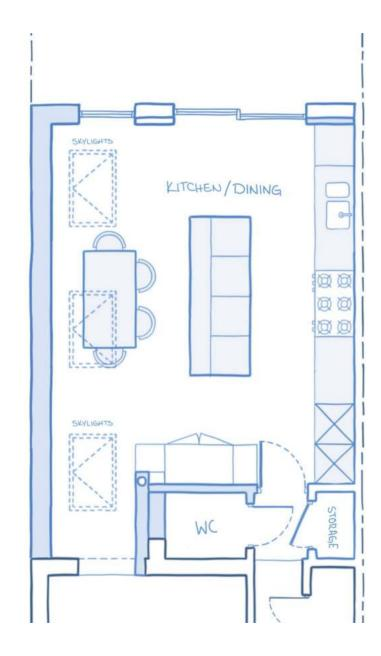
CASE STUDY - INTRODUCTION / 01

INTRODUCTION

Build Team's case studies have been created to allow you to delve deeper into, and explore some of, our favourite projects so far. Through the updated 2022 Lookbook Collection, we hope to highlight individual projects and provide informative content for all of our prospective clients.

Each case study presents a curated gallery with floorplans, sketches and images of the design details, alongside project information and the clients' thoughts on their finished home, as well as their experience of working with Build Team.

ANTILL ROAD
BUILD TEAM





CASE STUDY - PROJECT PROFILE / 03

PROJECT PROFILE

Extension Type: Side Infill

Size: 26SQM (extension only)

Duration: 16 Weeks

Budget: £69,000 + VAT

Build Team are proud to showcase our latest project, a contemporary home extension in N15. A striking extension where form follows function, and every element has been carefully considered within this open plan layout.

A closer look at our latest project reveals a contemporary space which maintains a sense of home and comfort. From carefully chosen storage solutions to a practical & stylish wine rack, this space is perfect for entertaining and relaxing as well as creating some delicious meals.


ANTILL ROAD
BUILD TEAM

CASE STUDY - PROJECT PROFILE





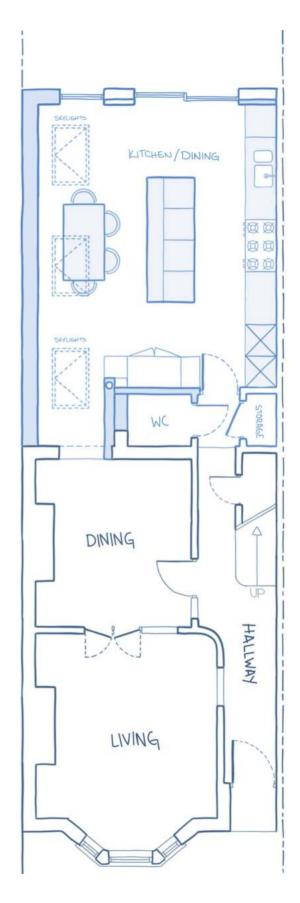




ANTILL ROAD
BUILD TEAM

FLOORPLAN

Ground Floor Side Infill Extension



GALLERY



KEY FEATURES

01 Maple Wood Floor:


This herringbone wood flooring gives both style and contrast to the dark and grey tone throughout the kitchen.


02 Kitchen Island:

This island, is perfect for quick prep meals. And the marble, is a great match with the wooden finishes featured in this space.

03 Statement Lighting:

The ceiling lights add warmth and subtle style, against the matted finish of the kitchen cupboards.







04 Patio Doors:


These classic patio doors, are the perfect fit for the given space. Framing the exterior of the house, and welcomes you into the garden.

05 Velux Rooflights:

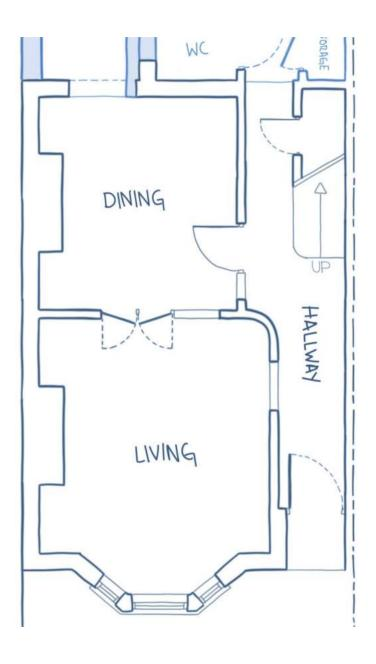
These welcome in additional light from above, which can be seen along side the extension into the corridor.

06 Statement Backsplash:

The light ceramic backsplash is a great constrast between light and dark features in the kitchen.











<u>buildteam</u>

Case Studies:
The 2022 Lookbook Collection



@buildteamldn

T: 020 7495 6561

E: hello@buildteam.com